X34 Field-Adjustable Floodlight



X34XS



X34S X34S/RGB



X34M X34M/RGB



X34L X34L/RGB





X34XL & X34XXL X34XXL/RGB





X34 Floodlight with selectable power & CCT





















IP RATING

3-WAY SELECTABLE L. XL &XXL Models

100,000 HRS BLUETOOTH

TUNABLE RGB Models

S, M, L & XXL

PROJECT:

DATE:

TYPE:

PREPARED BY:









*XS,S & M Models

** L, XL &XXL Models

KEY FEATURES

- Ultra-economy floodlights with selectable power and CCT
- Available models & wattages:

X34XS: 16/13/10W X34S: 35/25/20W X34M: 65/55/45W X34L: 90/80/70W X34XL: 130/110/95W X34XXL: 160/140/120W

- Selectable CCT: 3000/4000/5000K
- **RGBW** models also available with static wattages: X34S: 30W, X34M: 60W, X34L: 90W & X34XXL: 160W
- RGBW models with tunable white 2500-6500K CCT, 16+ million colors to select
- Knuckle mount on X34XS, X34XS & X34M models and Slipfitter or Trunnion option for X34L, X34XL & X34XXL models
- Suitable for wet locations. Suitable for mounting within 4 ft of the ground.
- 120 or 277V, non-dimming driver for X34XS, X34S & X34M models. The driver includes wiring for 0-10V dimming for X34L, X34XL & X34XXL models.
- 5-year limited warranty

TECHNICAL SPECIFICATIONS

COMPLIANCE

UL Listed

Suitable for wet locations. Suitable for mounting within 4 ft of the ground.

IP Rating

Ingress protection rating of IP65 for dust and water

DLC Listed (X34XS, X34S & X34M)

This product is on the Design Lights Consortium (DLC) Qualified Products List and is eligible for rebates from DLC Member Utilities. Designed to meet DLC 5.1 requirements.

DLC Listed (X34L, X34XL & X34XXL)

This product is listed by Design Lights Consortium (DLC) as an ultra-efficient premium product that qualifies for the highest tier of rebates from DLC Member Utilities. Designed to meet DLC 5.1 requirements.

DLC STANDARD						
Model#	DLC Product ID					
X34XS	S-P1Q64R					
X34S	S-T9KEIS					
X34M	S-MZAHRW					

DLC PREMIUM						
Model#	DLC Product ID					
X34L	S-EZPO0W					
X34XL	S-2HQ7D4					
X34XXL	S-AOKIJL					

CONSTRUCTION

Cold Weather Starting

Minimum starting temperature is -40°C (-40°F)

Maximum Ambient Temperature

Suitable for use in up to 40°C (104°F)

Housing

Precision die-cast aluminum

Mounting

X34XS, X34S & X34M: Knuckle Mount

X34L, X34XL & X34XXL: Slipfitter (Tilt increment: 10°), Trunnion (Tilt increment 30°)

Lens

Tempered glass

Polycarbonate for Models X34XS, X34S & X34M. Polyethylene terephthalate for X34L, X34XL & X34XXL.

Green Technology

Mercury and UV free. RoHs-compliant components.

Formulated for high durability and long lasting color

NEMA beam spread of 7H x 7V

EPA

X34L: 0.9 X34XL: 1.1 X34XXL: 1.1



TECHNICAL SPECIFICATIONS (CONTINUED)

FACTORY DEFAULT

Selectable Wattage:

X34XS: 16/13/10W (Default 16W)

X34S: **35/25/20W** (Default **35W**), X34S/RGB: Static **30W** X34M: **65/55/45W** (Default **65W**), X34M/RGB: Static **60W** X34L: **90/80/70W** (Default **90W**), X34L/RGB: Static **90W**

X34XL: 130/110/95W (Default 130W)

X34XXL: 160/140/120W (Default 160W), X34XXL/RGB: Static 160W

CCT:

3000/4000/5000K (Default 4000K)

RGB Models: Tunable white: 2200K - 6500K (Default 3000K).

Adjustable using Lightcloud Blue mobile app)

16+ million RGB colors

LED CHARACTERISTIC

LEDS

Long-life, high-efficacy, surface-mount LEDs

Color Uniformity

RAB's range of Correlated Color Temperature follows the guidelines of the American National Standards for Specifications for the Chromaticity of Solid State Lighting (SLL) Products, ANSI C78.377-2017.

Color Consistency

 $<\!\!5\text{-step MacAdam Ellipse binning to achieve consistent fixture-to-fixture color}$

ELECTRICAL

Drivers:

Constant Current, Class 1, 120 or 277V, 50/60 Hz

X34XS

16W: 120V: 0.14A, 277V: 0.06A 13W: 120V: 0.12A, 277V: 0.05A 10W: 120V: 0.08A, 277V: 0.04A

X34S:

35W: 120V: 0.30A, 277V: 0.13A 25W: 120V: 0.22A, 277V: 0.10A 20W: 120V: 0.18A, 277V: 0.08A

X34M:

65W: 120V: 0.60A, 277V: 0.24A 55W: 120V: 0.50A, 277V: 0.20A 45W: 120V: 0.37A, 277V: 0.17A

Drivers

Constant Current, Class 1, 120-277V, 50/60 Hz

X34L:

90W: 120V: 0.78A 208V: 0.44A, 240V: 0.38A, 277V: 0.35A 80W: 120V: 0.69A 208V: 0.40A, 240V: 0.34A, 277V: 0.31A 70W: 120V: 0.59A 208V: 0.34A, 240V: 0.30A, 277V: 0.27A

X34XL

130W: 120V: 1.13A 208V: 0.63A, 240V: 0.55A, 277V: 0.49A 110W: 120V: 0.98A 208V: 0.53A, 240V: 0.46A, 277V: 0.43A 95W: 120V: 0.85A 208V: 0.46A, 240V: 0.40A, 277V: 0.38A

X34XXL:

160W: 120V: 1.34A 208V: 0.77A, 240V: 0.67A, 277V: 0.60A 140W: 120V: 1.19A 208V: 0.68A, 240V: 0.60A, 277V: 0.52A 120W: 120V: 1.02A 208V: 0.58A, 240V: 0.50A, 277V: 0.46A

Drivers

Constant Current, Class 1, 120-277V, 50/60 Hz

X34S/RGB: 120V: 0.25A 208V: 0.15A, 240V: 0.13A, 277V: 0.11A
X34M/RGB: 120V: 0.50A 208V: 0.29A, 240V: 0.25A, 277V: 0.22A
X34L/RGB: 120V: 0.75A 208V: 0.44A, 240V: 0.38A, 277V: 0.33A
X34XXL/RGB: 120V: 1.34A 208V: 0.77A, 240V: 0.67A, 277V: 0.58A

ELECTRICAL

Dimming Drivers:

Driver includes dimming control wiring for 0-10V dimming system. Requires separate 0-10V DC dimming circuity. Dims down to 10%. *Note: Does not apply to the RGB models.*

Dimming Drivers (RGB)

Dimming via the Lightcloud Blue mobile app and devices This lamp will not operate properly when connected to a standard (incandescent) dimmer or dimming control

Photocell:

Models X34L, X34XL & X34XXL: 120-277V selectable On/Off photocell that can be turned on and off. RGB models do not have a photocell.

Surge Protection:

2kV

THD/Power Factor:

MODEL#	WATTAGE	THD	PF	THD	PF
MODEL#	WATTAGE	@12	20V	@2	77V
	16W	14.3%	98.2%	16.2%	92.9%
X34XS	13W	14.0%	98.6%	16.4%	90.5%
	10W	14.6%	98.3%	14.8%	87.8%
	35W	4.3%	99.7%	8.2%	96.2%
X34S	25W	5.0%	99.7%	16.8%	91.7%
	20W	6.1%	99.4%	20.5%	90.6%
	65W	3.6%	99.8%	7.9%	96.4%
X34M	55W	4.2%	99.8%	12.2%	94.8%
	45W	5.1%	99.6%	17.2%	92.8%
	90W	3.9%	99.7%	6.6%	93.9%
X34L	80W	4.0%	99.6%	7.9%	92.7%
	70W	4.3%	99.5%	10%	90.9%
	130W	4.1%	99.8%	7.2%	96%
X34XL	110W	4.1%	99.8%	7.9%	95.1%
	95W	4.0%	99.7%	8.8%	93.9%
	160W	3.1%	99.8%	5.9%	95.2%
X34XXL	140W	3.0%	99.7%	8.6%	93.3%
	120W	2.7%	99.6%	10.4%	90.7%

Model#	THD	PF	Model#	THD	PF	
X34S/RGB	12	.0V	X34L/RGB	120V		
@2700K	5.4%	99.8%	@2700K	2.0%	99.8%	
@3000K	5.4%	99.8%	@3000K	2.1%	99.8%	
@4000K	5.4%	99.7%	@4000K	2.1%	99.8%	
@5000K	5.4%	99.7%	@5000K	2.1%	99.8%	
@6500K	5.3%	99.7%	@6500K	2.1%	99.8%	
X34M/RGB	12	.0V	X34XXL/RGB 120V		V	
@2700K	13.0%	99.1%	@2700K	6.4%	99.6%	
@3000K	12.1%	99.3%	@3000K	7.3%	99.6%	
@4000K	12.1%	99.4%	@4000K	7.6%	99.6%	
@5000K	11.6%	99.4%	@5000K	7.5%	99.6%	
@6500K	12.4%	99.4%	@6500K	7.6%	99.6%	

Note: All values are typical (tolerance +/- 10%)



TECHNICAL SPECIFICATIONS (CONTINUED)

LIGHTCLOUD BLUE

Lightcloud Blue-Enabled

Lightcloud Blue (LCB) is a Bluetooth Mesh wireless lighting control system that allows you to control RAB's various compatible devices. With RAB's patented Rapid Provisioning technology, devices can be quickly and easily commissioned for residential and large commercial applications using the Lightcloud Blue mobile app. Each device in a system can communicate with any other device, eliminating the need for a Gateway or Hub and maximizing the control system's reach.

DLC system - N1XMLOEATBA (Interior); NHCZ2BIA17L (Exterior)

Learn more at www.lightcloud.com

PERFORMANCE

Lifespan

100,000-hour LED lifespan based on IES LM-80 results and TM-21 calculations

OTHER

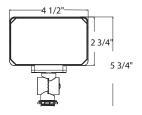
Warranty

The RAB 5-year, limited warranty covers light output, driver performance and paint finish. RAB's warranty is subject to all terms and conditions found at rablighting.com/warranty.

DIMENSIONS

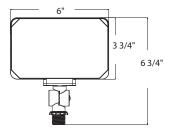
X34XS

Weight: 0.36 lbs



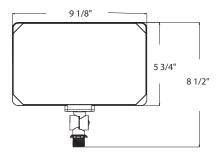
X34S

Weight: 0.6 lbs



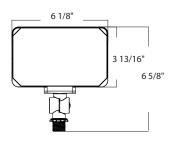
X34M

Weight: 1.23 lbs



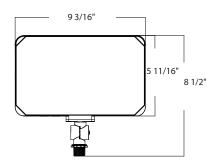
X34S/RGB

Weight: 0.6 lbs



X34M/RGB

Weight: 1.23 lbs

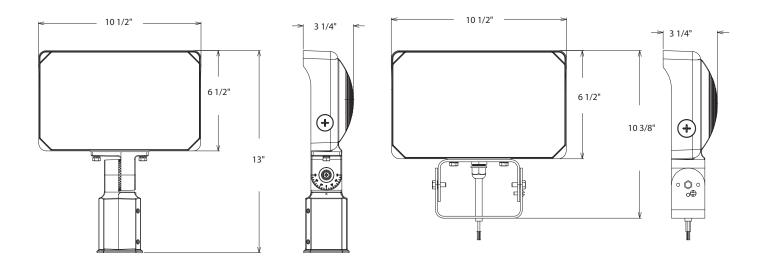




DIMENSIONS

X34I

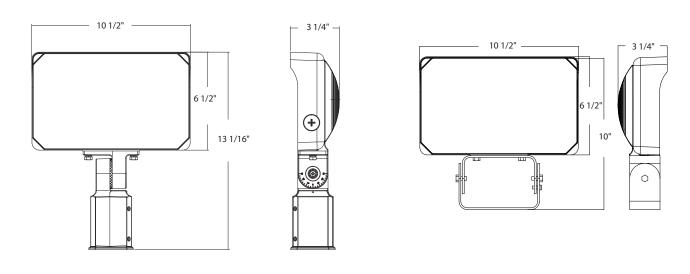
Weight: w/Slipfitter: 6.6 lbs, w/Trunnion: 6.8 lbs



Slipfitter Mount

Trunnion Mount

X34L/RGB



Slipfitter Mount

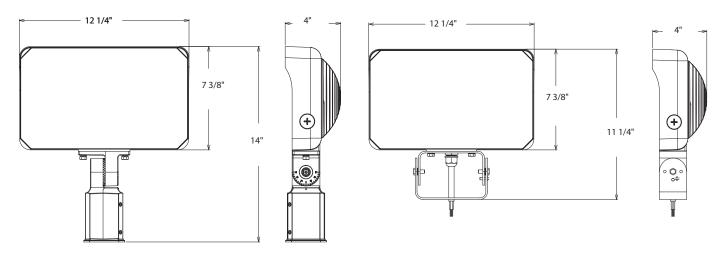
Trunnion Mount



DIMENSIONS

X34XL/X34XXL

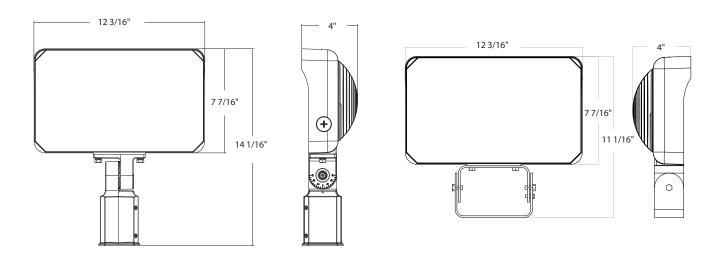
Weight (X34XL): w/Slipfitter: 8.1 lbs, w/Trunnion: 8.5 lbs Weight (X34XXL): w/Slipfitter: 8.5 lbs, w/Trunnion: 9 lbs



Slipfitter Mount

Trunnion Mount

X34XXL/RGB



Slipfitter Mount

Trunnion Mount



	,			<u> </u>					
PERFORMANCE									
X34XS	3000K	4000K	5000K	3000K	4000K	5000K	3000K	4000K	5000K
WATTAGE		16W			13W			10W	
INPUT WATTS	16.4W	15.8W	16.2W	13W	12.8W	12.9W	10.5W	10.4W	10.5W
LUMENS	2,148	2,353	2,275	1,784	1,925	1,883	1,468	1,566	1,468
EFFICACY	131.0	148.0	140.4	137.2	150.4	146.0	139.8	150.6	147.6
CRI	81	84	83	82	84	83	82	84	83
VOLTAGE RATINGS					120 or 277V				
X34S	3000K	4000K	5000K	3000K	4000K	5000K	3000K	4000K	5000K
WATTAGE		35W			25W			20W	
INPUT WATTS	33.6W	32.3W	33.5W	24.7W	23.7W	24.5W	20W	19.6W	19.9W
LUMENS	4,081	4,677	4,336	3,240	3,576	3,419	2,685	2,956	2,845
EFFICACY	121.5	144.8	129.4	131.2	150.9	139.6	134.3	150.8	143.0
CRI	81	84	83	81	84	83	81	84	83
VOLTAGE RATINGS					120 or 277V				
X34M	3000K	4000K	5000K	3000K	4000K	5000K	3000K	4000K	5000K
WATTAGE		65W			55W			45W	
INPUT WATTS	66.8W	63.7W	67W	54.4W	52.1W	54.4W	43.7W	42.6W	43.8W
LUMENS	8,608	9,718	9,245	7.496	8,306	7,997	6,346	7,080	6,808
EFFICACY	128.9	152.6	138.0	137.8	159.4	147.0	145.2	166.2	155.4
CRI	80	83	82	83	83	83	83	83	83
VOLTAGE RATINGS					120 or 277V				
X34XL	3000K	4000K	5000K	3000K	4000K	5000K	3000K	4000K	5000K
WATTAGE		90W			80W			70W	
INPUT WATTS	93.6W	89.1W	93.1W	82.5W	79W	82.2W	70.9W	68.1W	70.7W
LUMENS	12,804	14,040	13,440	11,639	12,676	12,218	10,313	11,140	10,885
EFFICACY	136.8	157.6	144.4	141.1	160.5	148.6	145.5	163.6	154.0
CRI	83	86	85	83	86	85	83	86	85
VOLTAGE RATINGS					120-277V				
X34XL	3000K	4000K	5000K	3000K	4000K	5000K	3000K	4000K	5000K
WATTAGE		130W			110W			95W	
INPUT WATTS	135.1W	128.4W	134.3W	117W	112W	116.5W	101.2W	97.3W	100.9W
LUMENS	18,281	20,065	19,243	16,376	17,878	17,262	14,615	15,814	15,456
EFFICACY	135.3	156.3	143.2	140.0	159.6	148.2	144.4	162.5	153.2
CRI	783	86	85	83	86	85	83	86	85
VOLTAGE RATINGS					120-277V				
X34XXL	3000K	4000K	5000K	3000K	4000K	5000K	3000K	4000K	5000K
WATTAGE		160W			140W			120W	
INPUT WATTS	160.4W	153.4W	160.9W	141.8W	136.1W	142.2W	121W	116.4W	121.7W
LUMENS	21,483	24,168	23,567	21,510	21,934	19,703	17,458	19,243	19,121
EFFICACY	133.9	157.6	146.5	138.9	161.2	151.3	144.3	165.3	157.1
CRI	83	86	85	83	86	85	83	86	85
VOLTAGE RATINGS					120-277V				

X34 Field-Adjustable Floodlight



PERFORMANCE

X34S/RGB	2700K	3000K	4000K	5000K	6500K		
WATTAGE	30W						
INPUT WATTS	29.9W	29.9W	30.0W	30.0W	30.0W		
LUMENS	3,674	3,748	3,865	3,913	3,932		
EFFICACY	122.9 125.4 128.8 130.4 131.						
CRI	80						
VOLTAGE RATINGS			120-277V				

X34M/RGB	2700K	3000K	4000K	5000K	6500K	
WATTAGE	60W					
INPUT WATTS	60.6W	60.0W	59.8W	59.6W	60.0W	
LUMENS	7,429	7,624	8,110	8,131	7,927	
EFFICACY	122.6	127.1	135.6	136.4	132.1	
CRI	80					
VOLTAGE RATINGS	120-277V					

X34L/RGB	2700K	3000K	4000K	5000K	6500K		
WATTAGE	90W						
INPUT WATTS	88.6W	88.7W	88.8W	88.7W	88.6W		
LUMENS	10,951	11,158	11,492	11,617	11,672		
EFFICACY	123.6	125.8	129.4	131	131.7		
CRI	80						
VOLTAGE RATINGS			120-277V				

X34MXXLRGB	2700K	3000K	4000K	5000K	6500K			
WATTAGE		160W						
INPUT WATTS	155.3W	155.1W	155.1W	155.1W	155.1W			
LUMENS	19,347	19,637	20,242	20,529	20,732			
EFFICACY	124.6	126.6	130.5	132.4	133.7			
CRI	80							
VOLTAGE RATINGS			120-277V					

ORDERING MATRIX

X34

Family	Wattage	Mounting	Color Temperature	Finish	Driver
X34					
XS	16/13/10W	BLANK Knuckle	BLANK 3000/4000/5000K CCT Selectable		BLANK 120/277V
S M	35/25/20W 65/55/45W			W White	

Family	Wattage	Mounting	Color Temperature	Finish	Driver	Option
X34						
L XL XXI	90/80/70W 130/110/95W		BLANK 3000/4000/5000K CCT Selectable	BLANK Bronze W White	BLANK 120-277V 0-10V Dimming	BLANK Selectable On/O

X34 RGBW

Family	Wattage	Mounting	Color Temperature	Finish	Driver	RGB Color Tuning
X34						/RGB
	S M	30W BLANK Knuckle 60W	BLANK 80 CRI, Tunable White 2200-6500		BLANK 120-277V	/RGB 16+ million Colors

Family	Wattage Mounting		Color Temp	Color Temperature		Finish		Driver		RGB Color Tuning	
X34											/RGB
L XXI		90W BLAI	NK Slipfitter	BLANK 8	30 CRI, Tunable White	BLANK	Bronze White	BLANK	120-277V	/RGB	16+ million Colors