



COMPLIANCE

UL Listed Suitable for wet locations

IP Rating

Ingress protection rating of IP65 for dust and water

DLC Listed (X34XS, X34S & X34M)

This product is on the Design Lights Consortium (DLC) Qualified Products List and is eligible for rebates from DLC Member Utilities. Designed to meet DLC 5.1 requirements.

DLC Listed (X34L, X34XL & X34XXL)

This product is listed by Design Lights Consortium (DLC) as an ultra-efficient premium product that qualifies for the highest tier of rebates from DLC Member Utilities. Designed to meet DLC 5.1 requirements.

DLC S	STANDARD	DLC PREMIUM				
Modle#	DLC Product ID	Modle#	DLC Product ID			
X34XS	S-P1Q64R	X34L	S-EZPO0W			
X34S	S-T9KEIS	X34XL	S-2HQ7D4			
X34M	S-MZAHRW	X34XXL	S-AOKIJL			

LED CHARACTERISTIC

LEDS

Long-life, high-efficacy, surface-mount LEDs

Color Uniformity

RAB's range of Correlated Color Temperature follows the guidelines of the American National Standards for Specifications for the Chromaticity of Solid State Lighting (SLL) Products, ANSI C78.377-2017.

PROJECT:

DATE:

TYPE:

PREPARED BY:



KEY FEATURES

- Ultra-economy floodlights with selectable power and CCT
- Available models & wattages: X34XS : 16/13/10W X34S: 35/25/20W X34M: 65/55/45W X34L: 90/80/70W X34XL: 130/110/95W X34XL: 160/140/120W
- Selectable CCT: 3000/4000/5000K
- Knuckle mount on X34XS, X34XS & X34M models and Slipfitter or Trunnion option for X34L, X34XL & X34XXL models
- Suitable for wet locations
- 120 or 277V, non-dimming driver for X34XS, X34S & X34M models. The driver includes wiring for 0-10V dimming for X34L, X34XL & X34XXL models.
- 5-year limited warranty

CONSTRUCTION

Cold Weather Starting

Minimum starting temperature is -40°C (-40°F)

Maximum Ambient Temperature

Suitable for use in up to 40°C (104°F)

Housing

Precision die-cast aluminum

Mounting

X34XS, X34S & X34M: Knuckle Mount X34L, X34XL & X34XXL: Slipfitter (Tilt increment: 10°), Trunnion (Tilt increment 30°)

Lens Tempered glass

Reflector

Polycarbonate for Models X34XS, X34S & X34M. Polyethylene terephthalate for X34L, X34XL & X34XXL.

Green Technology

Mercury and UV free. RoHs-compliant components.

Finish

Formulated for high durability and long lasting color

NEMA

NEMA beam spread of 7H x 7V

EPA

X34L: 0.05 X34XL: 0.06 X34XXL: 0.06



TECHNICAL SPECIFICATIONS (CONTINUED)

ELECTRICAL

ELECTRICAL

THD/Power Factor:

Constant Current, Class 1, 120 or 277V, 50/60 H	z
X34XS	
16W: 120V: 0.14A, 277V: 0.06A	

13W: 120V: 0.12A, 277V: 0.05A 10W: 120V: 0.08A, 277V: 0.04A

X34S:

Drivers:

35W: 120V: 0.30A, 277V: 0.13A 25W: 120V: 0.22A, 277V: 0.10A 20W: 120V: 0.18A, 277V: 0.08A

X34M:

65W: 120V: 0.60A, 277V: 0.24A 55W: 120V: 0.50A, 277V: 0.20A 45W: 120V: 0.37A, 277V: 0.17A

Drivers:

Constant Current, Class 1, 120-277V, 50/60 Hz

X34L:

90W: 120V: 0.78A 208V: 0.44A, 240V: 0.38A, 277V: 0.35A 80W: 120V: 0.69A 208V: 0.40A, 240V: 0.34A, 277V: 0.31A 70W: 120V: 0.59A 208V: 0.34A, 240V: 0.30A, 277V: 0.27A

X34XL:

130W: 120V: 1.13A 208V: 0.63A, 240V: 0.55A, 277V: 0.49A 110W: 120V: 0.98A 208V: 0.53A, 240V: 0.46A, 277V: 0.43A 95W: 120V: 0.85A 208V: 0.46A, 240V: 0.40A, 277V: 0.38A

X34XXL:

160W: 120V: 1.34A 208V: 0.77A, 240V: 0.67A, 277V: 0.60A 140W: 120V: 1.19A 208V: 0.68A, 240V: 0.60A, 277V: 0.52A 120W: 120V: 1.02A 208V: 0.58A, 240V: 0.50A, 277V: 0.46A

Driver includes wiring for 0-10V dimming systems. Dim as low as 10%.

Photocell:

Models X34L, X34XL & X34XXL: 120-277V selectable On/Off photocell that can be turned on and off.

	WATTAGE	THD	PF	THD	PF	
MODEL#	WATTAGE	@1	20V	@277V		
	16W	14.3%	98.2%	16.2%	92.9%	
X34XS	13W	14.0%	98.6%	16.4%	90.5%	
	10W	14.6%	98.3%	14.8%	87.8%	
	35W	4.3%	99.7%	8.2%	96.2%	
X34S	25W	5.0%	99.7%	16.8%	91.7%	
	20W	6.1%	99.4%	20.5%	90.6%	
	65W	3.6%	99.8%	7.9%	96.4%	
X34M	55W	4.2%	99.8%	12.2%	94.8%	
	45W	5.1%	99.6%	17.2%	92.8%	
	90W	3.9%	99.7%	6.6%	93.9%	
X34L	80W	4.0%	99.6%	7.9%	92.7%	
	70W	4.3%	99.5%	10%	90.9%	
	130W	4.1%	99.8%	7.2%	96%	
X34XL	110W	4.1%	99.8%	7.9%	95.1%	
	95W	4.0%	99.7%	8.8%	93.9%	
	160W	3.1%	99.8%	5.9%	95.2%	
X34XXL	140W	3.0%	99.7%	8.6%	93.3%	
	120W	2.7%	99.6%	10.4%	90.7%	

Note: All values are typical (tolerance +/- 10%)

PERFORMANCE

Lifespan

100,000-hour LED lifespan based on IES LM-80 results and TM-21 calculations

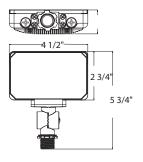
DIMENSIONS

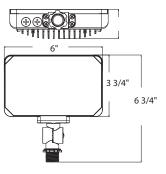
X34XS

Weight: 0.36 lbs



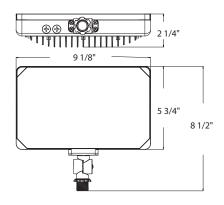
X34S





X34M

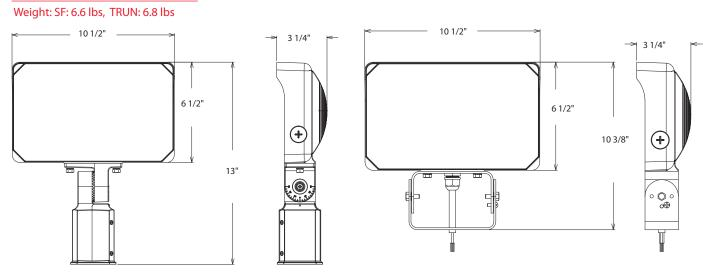
Weight: 1.23 lbs





DIMENSIONS

X34L

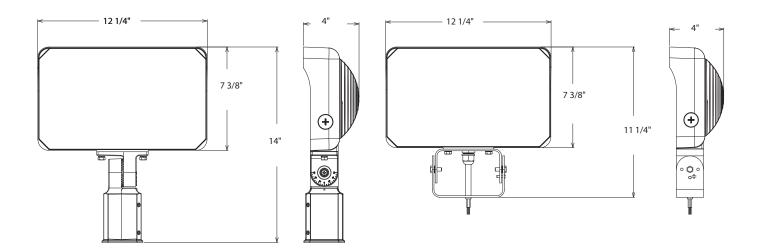


Slipfitter Mount

Trunnion Mount

X34XL/X34XXL

Weight (X34XL) : SF: 8.1 lbs, TRUN: 8.5 lbs Weight (X34XXL) : SF: 8.5 lbs, TRUN: 9 lbs



Slipfitter Mount

Trunnion Mount



X34XS	3000K	4000K	5000K	3000K	4000K	5000K	3000K	4000K	5000K	
WATTAGE		16W			13W			10W		
INPUT WATTS	16.4W	15.8W	16.2W	13W	12.8W	12.9W	10.5W	10.4W	10.5W	
LUMENS	2,148	2,353	2,275	1,784	1,925	1,883	1,468	1,566	1,468	
EFFICACY	131.0	148.0	140.4	137.2	150.4	146.0	139.8	150.6	147.6	
CRI	81	84	83	82	84	83	82	84	83	
VOLTAGE RATINGS		120 or 277V								

X34S	3000K	4000K	5000K	3000K	4000K	5000K	3000K	4000K	5000K		
WATTAGE		35W			25W		20W				
INPUT WATTS	33.6W	32.3W	33.5W	24.7W	23.7W	24.5W	20W	19.6W	19.9W		
LUMENS	4,081	4,677	4,336	3,240	3,576	3,419	2,685	2,956	2,845		
EFFICACY	121.5	144.8	129.4	131.2	150.9	139.6	134.3	150.8	143.0		
CRI	81	84	83	81	84	83	81	84	83		
VOLTAGE RATINGS		120 or 277V									

X34M	3000K	4000K	5000K	3000K	4000K	5000K	3000K	4000K	5000K			
WATTAGE		65W			55W			45W				
INPUT WATTS	66.8W	63.7W	67W	54.4W	52.1W	54.4W	43.7W	42.6W	43.8W			
LUMENS	8,608	9,718	9,245	7.496	8,306	7,997	6,346	7,080	6,808			
EFFICACY	128.9	152.6	138.0	137.8	159.4	147.0	145.2	166.2	155.4			
CRI	80	83	82	83	83	83	83	83	83			
VOLTAGE RATINGS		120 or 277V										

X34XL	3000K	4000K	5000K	3000K	4000K	5000K	3000K	4000K	5000K		
WATTAGE		90W			80W		70W				
INPUT WATTS	93.6W	89.1W	93.1W	82.5W	79W	82.2W	70.9W	68.1W	70.7W		
LUMENS	12,804	14,040	13,440	11,639	12,676	12,218	10,313	11,140	10,885		
EFFICACY	136.8	157.6	144.4	141.1	160.5	148.6	145.5	163.6	154.0		
CRI	83	86	85	83	86	85	83	86	85		
VOLTAGE RATINGS		120-277V									

X34XL	3000K	4000K	5000K	3000K	4000K	5000K	3000K	4000K	5000K		
WATTAGE	130W				110W			95W			
INPUT WATTS	135.1W	128.4W	134.3W	117W	112W	116.5W	101.2W	97.3W	100.9W		
LUMENS	18,281	20,065	19,243	16,376	17,878	17,262	14,615	15,814	15,456		
EFFICACY	135.3	156.3	143.2	140.0	159.6	148.2	144.4	162.5	153.2		
CRI	783	86	85	83	86	85	83	86	85		
VOLTAGE RATINGS		120-277V									

X34XXL	3000K	4000K	5000K	3000K	4000K	5000K	3000K	4000K	5000K		
WATTAGE	160W				140W			120W			
INPUT WATTS	160.4W	153.4W	160.9W	141.8W	136.1W	142.2W	121W	116.4W	121.7W		
LUMENS	21,483	24,168	23,567	21,510	21,934	19,703	17,458	19,243	19,121		
EFFICACY	133.9	157.6	146.5	138.9	161.2	151.3	144.3	165.3	157.1		
CRI	83	86	85	83	86	85	83	86	85		
VOLTAGE RATINGS		120-277V									



ORDERING MATRIX

X34										
Family		Wattage	Mou	inting		Color Temperature	Fin	ish	D	river
X34										
	XS S M	16/13/10W 35/25/20W 65/55/45W	BLANK	Knuckle	BLANK	3000/4000/5000K CCT Selectable	BLANK W	Bronze White	BLANK	120 /277V

Family	Wa	ittage	Mounting			Color Temperature	Finish			Driver		Option
X34												
	L XL XXL	90/80/70W 130/110/95W 160/140/120W	BLANK T	Slipfitter Trunnion	BLANK	3000/4000/5000K CCT Selectable	BLANK W	Bronze White	BLANK	120-277V 0-10V Dimming	BLANK	Selectable On/Off Photocell